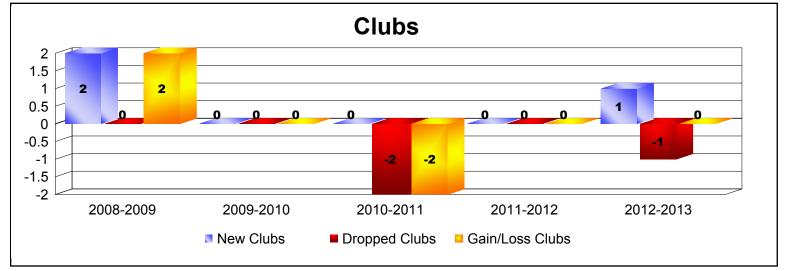
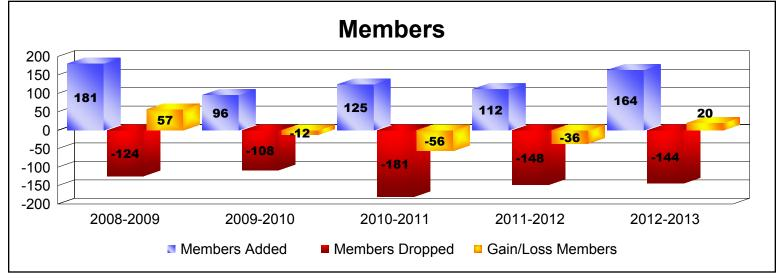
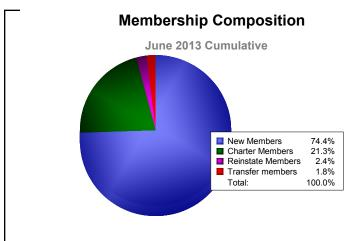
District 13 J

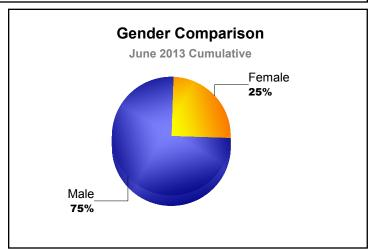
As of June 2013 Cumulative

Year	New Clubs	Dropped Clubs	Gain/ Loss Clubs	New Members	Charter Members	Reinstate Members	Transfer Members	Total Member Added	Total Members Dropped	Gain/ Loss Members
2008-2009	2	0	2	120	50	8	3	181	-124	57
2009-2010	0	0	0	90	2	3	1	96	-108	-12
2010-2011	0	-2	-2	112	0	6	7	125	-181	-56
2011-2012	0	0	0	99	0	7	6	112	-148	-36
2012-2013	1	-1	0	122	35	4	3	164	-144	20
Average	1	-1	0	109	17	6	4	136	-141	-5









MBR0065 Page 1 of 1 9/12/2013 11:17:42AM